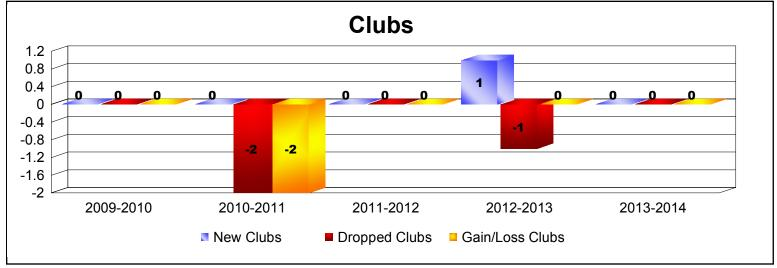
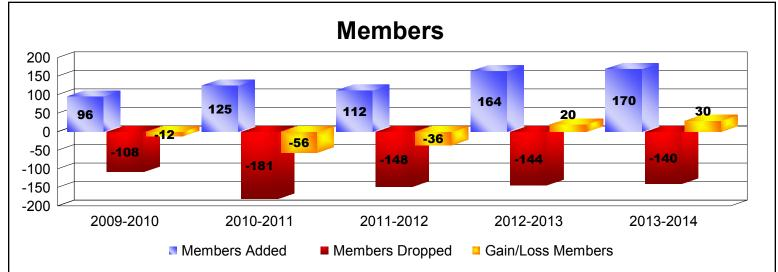
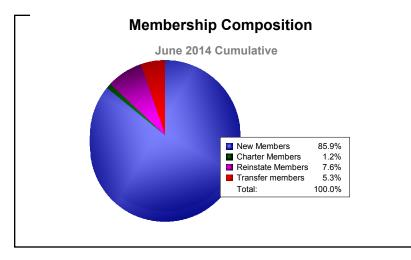
District 13 J

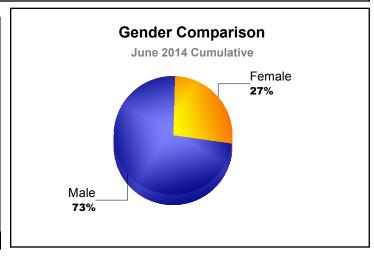
As of June 2014 Cumulative

Year	New Clubs	Dropped Clubs	Gain/ Loss Clubs	New Members	Charter Members	Reinstate Members	Transfer Members	Total Member Added	Total Members Dropped	Gain/ Loss Members
2009-2010	0	0	0	90	2	3	1	96	-108	-12
2010-2011	0	-2	-2	112	0	6	7	125	-181	-56
2011-2012	0	0	0	99	0	7	6	112	-148	-36
2012-2013	1	-1	0	122	35	4	3	164	-144	20
2013-2014	0	0	0	146	2	13	9	170	-140	30
Average	0	-1	0	114	8	7	5	133	-144	-11









MBR0065 Page 1 of 1 9/2/2014 12:28:32PM